

AD01 Exam

Blue Prism Accredited Developer



Thank you for Downloading AD01 exam PDF Demo

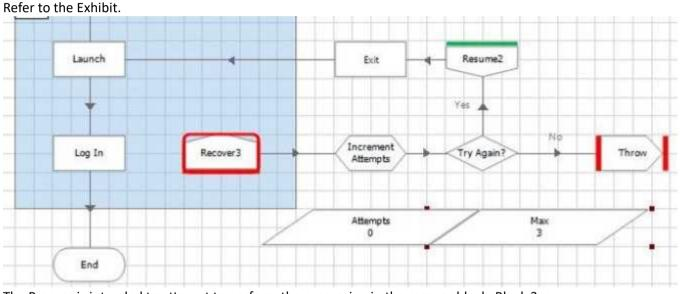
You can buy Latest AD01 Full Version Download

https://www.certkillers.net/Exam/AD01

www.certKillers.net

Version: 16.0

Question: 1



The Process is intended to attempt to perform the processing in the recover block, Block 3. a maximum of three times before throwing an exception.

Data Item 'Attempts' is a number data item with an initial value of 0

Data Item "Max Attempts" is a number data item with an initial value of 3

The 'Increment Attempts' calculation stage add 1 to the attempts value and outputs a result to the "Attempts" data item

To enable this to work correctly, what is the correct expressions for the Try Again' decision stage?

- A. [Attempts] < [Max]
- B. [Attempts] > [Max]
- C. [Attempts] = [Max]
- D. [Attempts] + 1

Explanation:

Answer: A

This expression will evaluate to true as long as the number of attempts is less than the maximum number of attempts, which means the process will try again. If the expression is false, it means the number of attempts has reached or exceeded the maximum number of attempts, which means the process will throw an exception. Reference: https://portal.blueprism.com/sites/default/files/2020-06/Blue%20Prism%20Certification%20-%20Developer.pdf (page 2)

www.certKillers.net

Question: 2

Examine the following process flow:

	Orders ///
Loop Orders	Row 1 of 3
Get Quantity	Saved Quanthy
Loop Orders	<u> </u>
End	

The Orders Collection contains the following data

Fields	Initial Values	Current Values	
Order Nur	mber (Text)	Quantity (Number)	
1001		4	
1002		5	
1003] 10	

The Saved Quantity Data Item is configured as a number with the initial value 0. The Loop Orders stage is configured to loop though the Orders collection. The Get Quantity stage is configured as follows:

www.certKillers.net

Page	e 4
------	-----

Name:	Get Quantity	
Description:		*
		-
xpression		
anien Sagun	ity] + [Orders.Quantity]	
Sares Quan	ty] + [Orders.Quantity]	
foures during	ty] + [Orders.Quantity]	

What will the data item Saved Quantity contain after the execution of the page?

- A. 4 B. 5
- C. 1
- D. 19

Answer: D

Explanation:

The Saved Quantity data item will contain the sum of all the Quantity values in the Orders collection after the loop. The loop will iterate through each row of the collection and add the value of Quantity to the Saved Quantity data item using a calculation stage. The initial value of Saved Quantity is 0, and after adding each row's Quantity, it will become 19 (0 + 4 + 5 + 1 + 9). Reference: https://portal.blueprism.com/sites/default/files/2020-06/Blue%20Prism%20Certification%20-%20Developer.pdf (page 2)

Question: 3

How many Start Stages can a sub-page in a Process have?

A. 0 B. 1 C. 2 D. Any Number

Answer: B

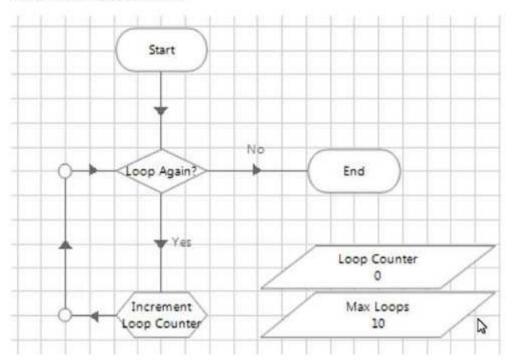
Explanation:

A sub-page in a process can have only one start stage, which is where the execution begins when the sub-page is called from another page. A sub-page cannot have zero or more than one start stages, as that would cause ambiguity or confusion in the execution flow. Reference:

https://portal.blueprism.com/sites/default/files/2020-06/Blue%20Prism%20Certification%20-%20Developer.pdf (page 2)



Study the following process flow:



The data item "Loop Counter" is a number data item and has an initial value of 0. The data item "Max Loops" is a number data item and has an initial value of 10. The two stages are configured as follows:

Expression [Loop Counter]<[Max Loops] Validate Evaluate Expression Calculation Properties ame: increment Loop Counter escription: pression poop Counter]	Name:	Loop Again?
Validate Evaluate Expression Calculation Properties	Descriptions	
Validate Evaluate Expression Calculation Properties ame: Increment Loop Counter escription: pression	xpression	
Calculation Properties ame: Increment Loop Counter consistent pression		er]<[Max Loops]
Calculation Properties ame: Increment Loop Counter escription:		
Calculation Properties ame: Increment Loop Counter escription:		
Calculation Properties ame: Increment Loop Counter escription:		
Calculation Properties ame: Increment Loop Counter escription:		
Calculation Properties ame: Increment Loop Counter escription:		
Calculation Properties ame: Increment Loop Counter escription:		
Calculation Properties ame: Increment Loop Counter escription:	Validate	Evaluate Expression
ame: Increment Loop Counter	CONTRACTOR .	
escription:		
escription:	Calculation	Properties
ression		
	ame:	Increment Loop Counter
	lame:	Increment Loop Counter
	ame:	Increment Loop Counter
	ame: escription:	Increment Loop Counter
	ame: escription: pression	Increment Loop Counter

How many times will the Loop Again stage be executed when the page is executed?

A. 10 B. 9 C. 11 D. The loop will be infinite

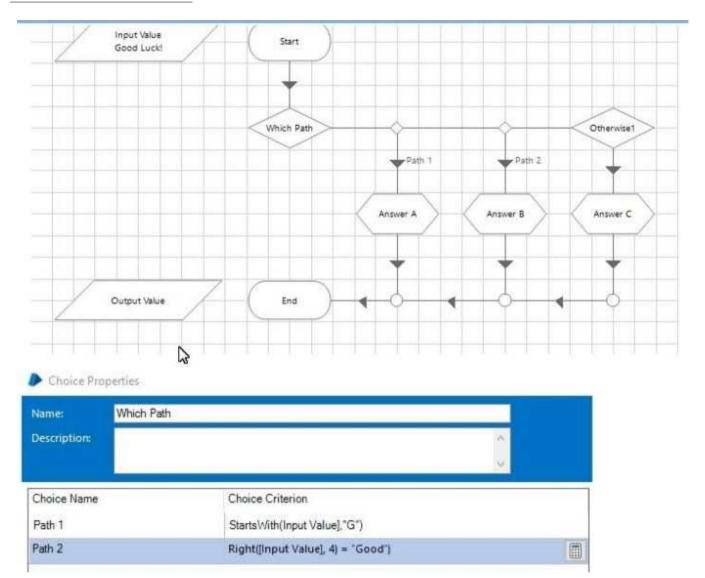
Answer: C

Explanation:

The Loop Again stage will be executed 11 times when the page is executed. The loop counter data item starts with a value of 0, and each time the loop again stage is executed, it increments by 1 using a calculation stage. The loop will continue until the loop counter value is equal to or greater than the max loops value, which is 10. Therefore, the loop again stage will be executed once for each value of

loop counter from 0 to 10, which is 11 times in total. Reference: https://portal.blueprism.com/sites/default/files/2020-06/Blue%20Prism%20Certification%20-%20Developer.pdf (page 2)

Question: 5



The calculation stages contain	the	following:
--------------------------------	-----	------------

Name:	Answer A			
Description:				^
xpression	-			×
6				
W4501.0			and the second se	
Validate	Evaluate Expression	Store Result In	Output Value	
	Evaluate Expression	Store Result In	Output Value	
	n Properties	Store Result In	Output Value	
123	4 6	Store Result In	Output Value	
Calculation	n Properties	Store Result In	Output Value	~
Calculation	n Properties	Store Result In	Output Value	< >
Calculation	n Properties	Store Result In	Output Value	< >
Calculation	n Properties	Store Result In	Output Value	< >
Calculation	n Properties	Store Result In	Output Value	< >
Calculation	n Properties	Store Result In	Output Value	< >
Calculation	n Properties	Store Result In	Output Value	(C _)
Calculation	n Properties	Store Result In	Output Value	< >
Calculation	n Properties	Store Result In	Output Value	< >
Calculation	n Properties	Store Result In	Output Value	() (

What will be the outcome after the page has run?

- A. Data Item Output Value contains A
- B. Data Item Output Value contains B
- C. Data Item Output Value contains C
- D. An Internal Exception will be thrown

Explanation:	
--------------	--

Answer: D

Thank You for trying AD01 PDF Demo

To try our AD01 Full Version Download visit link below

https://www.certkillers.net/Exam/AD01

Start Your AD01 Preparation

Use Coupon "**CKNET**" for Further discount on the purchase of Full Version Download. Test your AD01 preparation with actual exam questions.